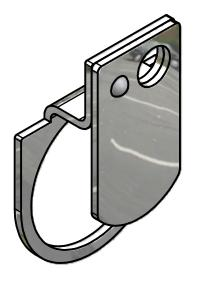
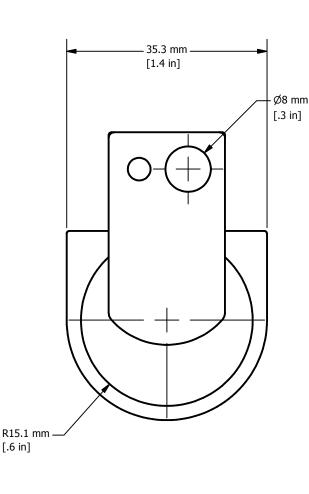
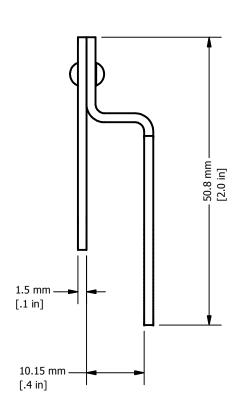
REVISION FOR DWG #			1PB-PAP		
REV	CH.NO.		DESCRIPTION	DATE	REVISED BY
-	-		ORIGINAL DESIGN	11/9/2007	PHILIPP E.







UNLESS OTHERWISE SPECIFIED:

• ALL DIMENSIONS ARE IN MILLIMETERS
• THIRD ANGLE PROJECTION

TOLERANCE $^{\pm 1~\text{mm}}_{\pm 0.5~\text{mm}}$ $^{\pm 0.2~\text{mm}}$ XX XX.X XX.XX ALL

This Drawing is the property of

Altredh

35 Royal Road Flemington, NJ 08822-6000 (908) 806-9400 Fax (908) 806-9490 AND IS A CONFIDENTIAL DISCLOSURELENT WITHOUT CONSIDERATION OTHER THAN THE BORROWER'S AGREEMENT THAT IT SHALL NOT BE REPRODUCED, COPIED, LENT OR DISPOSED OF DIRECTLY OR INDIRECTLY NOR USED FOR ANY PURPOSE OTHER THAN THAT FOR WHICH IT IS SPECIFICALLY FURNISHED.

[.6 in]

Padlock for 30 mm projecting actuator

DRAWN BY:	11/9/2007	DRAWING NO.:		REV.:
Philipp Ernstberger		1PR-PAP		
CHECKED BY: Laszlo Gyorgypal	11/9/2007	IPB-PAP		
RELEASED BY:		00415	OUEET 4	05.4
Laszlo Gyorgypal	11/9/2007	SCALE:	SHEET: 1	0F: 1