Technical Data

Plastic bodied limit switch



Series TI2

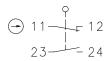
Description

TI2-U1Z W HVG

Article number

6188103043

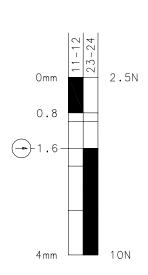
Operating symbol

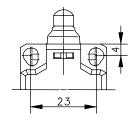


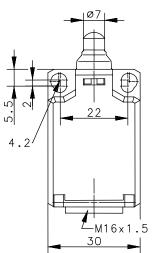
Fixed positioning for safety applications

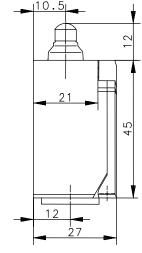
Mounting screw according to DIN 912 M5


Operating diagram











Tolerance:

Operating point ± 3.5°;

Actuating force ± 10% Off

Electrical data		
Rated insulation voltage	Ui	250V AC
Conv. thermal current	I _{the}	10A AC; 2.5A DC
Rated operational voltage	U_e	240V AC; 250V DC
Utilization category		AC-15, U _e /I _e 240V/3A; DC-13, U _e /I _e 250V/0.27A
Direct opening action	\odot	acc. to IEC/EN 60947-5-1, Annex K
Short-circuit protective device		Fuse 6A gL/gG
Protection class		II, totally insulated

This document will not become the contractual basis; the details included herein do not constitute any descriptions of expected conditions, so that warranties/claims for defects on account of possible variations of the actual qualities from the qualities described herein are explicitly excluded. All rights reserved. Specifications subject to change without notice!

Date of issue: 15.06.2007 / Page 1 of 2

Document: 6188103043_en / Last update: 2 / 2429-07

Technical Data

Plastic bodied limit switch



Mechanical data	
Enclosure	Thermoplastic, glass fibre reinforced (UL 94-V0)
Cover	Thermoplastic, glass fibre reinforced (UL 94-V0)
Actuator	Push bolt (thermoplastic)
Ambient air temperature	-30°C +80°C
Contact type	1 NC, 1 NO (Zb)
Contacts	fine gold-plated (Our guideline values are
	valid for the gold- plated switch contacts.)
Mechanical life	3 x 10 ⁶ switching cycles
Switching frequency	≤ 100/min
Assembly	2 x M4
Connection	4 screw connections (M3.5)
Conductor cross-sections	Solid: 0.5 1.5mm ²
	Litz wire with ferrules: 0.5 1.5mm ²
Cable entrance	1 x M16x1.5
Weight	≈ 0.04kg
Installation position	Operator definable
Protection type	IP65 acc. to EN 60529; DIN VDE 0470 T1

Actuation

The push bolt actuator is mainly intended to be actuated along its axis. Side actuation will considerably reduce switch life.

Standards	VDE 0660 T100, DIN EN 60947-1, IEC 60947-1
	VDE 0660 T200, DIN EN 60947-5-1, IEC 60947-5-1
EU Conformity	Œ
Approvals	_C CSA _{US} A300, Q300 (same polarity)

Notes

The degree of protection (IP code) specified applies solely to a property closed cover and the use of an equivalent cable gland with adequate cable.

This document will not become the contractual basis; the details included herein do not constitute any descriptions of expected conditions, so that warranties/claims for defects on account of possible variations of the actual qualities from the qualities described herein are explicitly excluded. All rights reserved. Specifications subject to change without notice!

Date of issue: 15.06.2007 / Page 2 of 2 Document : 6188103043_en / Last update : 2 / 2429-07