Technical Data

Metal Switches

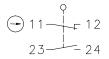


Series ENM 2

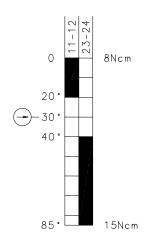
Description ENM2-U1Z AHSGU V8 90GR

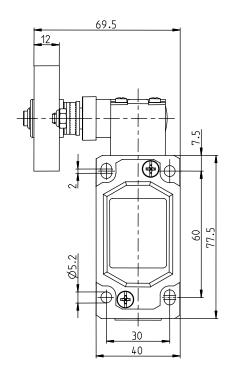
Article number 6187135103

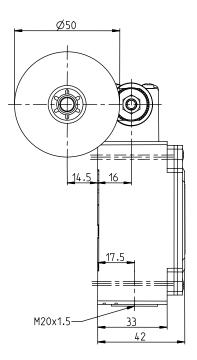
Operating symbol



Operating diagram







ON OFF

Tolerances

Operating point: ± 3,5°; Operating torque: ± 10 %

Electrical data		
Rated insulation voltage	Ui	400 V AC
Conv. thermal current	I _{the}	10 A
Rated operational voltage	U_e	240 V AC
Utilization category		AC-15, U _e /I _e 240 V / 3 A
Direct opening action	\odot	acc. to IEC/EN 60947-5-1, Annex K
Short-circuit protective device		Fuse 10 A gL/gG
Safety class		I

This document will not become the contractual basis; the details included herein do not constitute any descriptions of expected conditions, so that warranties/claims for defects on account of possible variations of the actual qualities from the qualities described herein are explicitly excluded. All rights reserved. Specifications subject to change without notice!

Date of issue: 29.06.2009 / Page 1 of 2 Document: 6187135103_en.doc / Last update: 1 / 2262-09

Technical Data





Mechanical data	
Housing	Die-cast aluminium
Cover	Sheet aluminium
Operation	Lever arm housing (Zn-die cast);
	Lever (st); roller (rubber)
Ambient air temperature	-20 °C +80 °C
Contact type	1 NC, 1 NO (Zb)
Mechanical life	10 x 10 ⁶ switching cycles
Switching frequency	≤ 100 / min.
Assembly	4 x M5
Connection	4 screw terminals (M3,5)
Conductor cross-sections	Solid: 0,5 1,5 mm ²
Conductor cross-sections	Litz wire with ferrules: 0,5 1,5 mm ²
Cable entrance	1 x M20x1,5
Weight	≈ 0,32 kg
Mounting position	Operator definable
Protection	IP67 acc. to IEC/EN 60529

Actuation

The actuator can be approached from 2 sides.

By loosening the 4 screws the actuator can be repositioned in 90 ° steps thereby allowing a total of 8 approach directions.

After re-positioning firmly refasten the actuator to the housing (4 screws).

Regulations	VDE 0660 T100, DIN EN 60947-1, IEC 60947-1
	VDE 0660 T200, DIN EN 60947-5-1, IEC 60947-5-1
EC Conformity	C€
Approvals	_C CSA _{US} A300 (same polarity)

Comments

The degree of protection specified (IP code) applies only to a properly closed cover and the use of an equivalent cable gland with adequate cable.

This document will not become the contractual basis; the details included herein do not constitute any descriptions of expected conditions, so that warranties/claims for defects on account of possible variations of the actual qualities from the qualities described herein are explicitly excluded. All rights reserved. Specifications subject to change without notice!

Date of issue: 29.06.2009 / Page 2 of 2 Document: 6187135103_en.doc / Last update: 1 / 2262-09