## **Technical Data** Plastic bodied limit switch



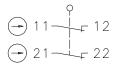
## Series 188

Description

188-A2Z HW 180GR RO11

Article number 6186821261

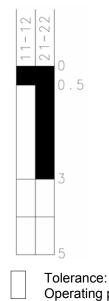
Operating symbol



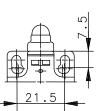
Operating diagram

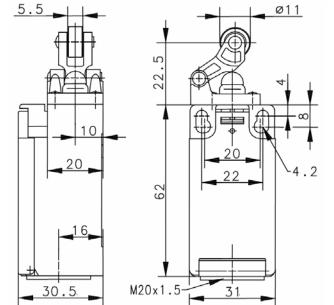
Fixed positioning for safety applications

Mounting screw according to DIN 912 M5



On





Tolerance: Operating point ± 0,25mm; Off Actuating force ± 10%

Rated insulation voltage U <sub>i</sub> 250 V AC
Conv. thermal current I <sub>the</sub> 5 A AC / 2,5 A DC
Rated operational voltage U <sub>e</sub> 240 V
Utilization category AC-15, U <sub>e</sub> /I <sub>e</sub> 240 V / 1,5 A
DC-13, U <sub>e</sub> /I <sub>e</sub> 125 V / 0,55 A 250 V / 0,27 A
Direct opening action $\bigcirc$ acc. to IEC/EN 60947-5-1, Annex K
Short-circuit protective device Fuse 6 A gG
Protection class II, totally insulated

This document will not become the contractual basis; the details included herein do not constitute any descriptions of expected conditions, so that warranties/claims for defects on account of possible variations of the actual qualities from the qualities described herein are explicitly excluded. All rights reserved. Specifications subject to change without notice!

Date of issue: 12.12.2012 / Page 1 of 2 Document : 6186821261\_en / Last update : 1 / 2847-12

# **Technical Data** Plastic bodied limit switch



Mechanical data	
Enclosure	Thermoplastic, glass fibre reinforced (UL 94-V0)
Cover	Thermoplastic, glass fibre reinforced (UL 94-V0)
Actuator	Lever with roller (thermoplastic)
Ambient air temperature	-30 °C +80 °C
Contact type	2 NC (Zb)
Mechanical life	1 x 10 <sup>6</sup> switching cycles
Switching frequency	≤ 100/min
Assembly	2 x M4
Connection	4 screw connections (M3)
Conductor cross-sections	Solid: 0.5 1.5 mm <sup>2</sup>
	Litz wire with ferrules: 0.5 1.5 mm <sup>2</sup>
Cable entrance	1 x M20 x 1,5
Weight	≈ 0,07 kg
Installation position	Operator definable
Protection type	IP65 acc. to EN 60529; DIN VDE 0470 T1

#### ID for safety engineering

B10d

2 x 10<sup>6</sup> switching cycles

### Actuation

The actuating device is preferably started from 1 side.

By loosening the 4 screws the actuation assembly can be rotated in 90 degree increments such that 4 actuation directions are possible.

The actuation assembly is to be again fastened to the housing using the 4 screws.

Standards	VDE 0660 T100, DIN EN 60947-1, IEC 60947-1
	VDE 0660 T200, DIN EN 60947-5-1, IEC 60947-5-1
EU Conformity	acc. to directive 2006/42/EC
Approvals	cCSAus B300 (same polarity)
Approvais	

### Approvals

Notes

The degree of protection (IP code) specified applies solely to a property closed cover and the use of an equivalent cable gland with adequate cable.

This document will not become the contractual basis; the details included herein do not constitute any descriptions of expected conditions, so that warranties/claims for defects on account of possible variations of the actual qualities from the qualities described herein are explicitly excluded. All rights reserved. Specifications subject to change without notice!

> Date of issue: 12.12.2012 / Page 2 of 2 Document : 6186821261\_en / Last update : 1 / 2847-12