## **Technical Data** Plastic bodied limit switch



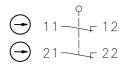
## Series 188

Description

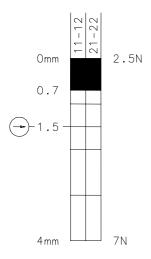
**I88-A2Z RIWL HVG** 

Article number 6186817075

Operating symbol

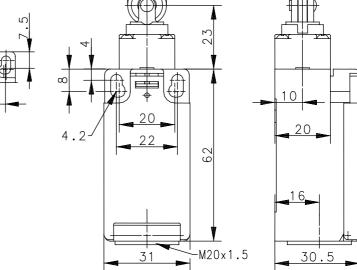


### Operating diagram



safety applications Mounting screw according to DIN 912 M5

Fixed positioning for



Ø14



Tolerance: Operating point  $\pm$  0,25 mm; Actuating force  $\pm$  10 %

Off Actuating force ± 10 %

Electrical data		
Rated insulation voltage	Ui	250 V AC
Conv. thermal current	I <sub>the</sub>	5 A
Rated operational voltage	U <sub>e</sub>	240 V
Utilization category		AC-15, U <sub>e</sub> /I <sub>e</sub> 240 V / 1,5 A
Direct opening action	$\ominus$	acc. to IEC/EN 60947-5-1, Annex K
Short-circuit protective device		Fuse 6 A gL/gG
Protection class		II, totally insulated

This document will not become the contractual basis; the details included herein do not constitute any descriptions of expected conditions, so that warranties/claims for defects on account of possible variations of the actual qualities from the qualities described herein are explicitly excluded. All rights reserved. Specifications subject to change without notice!

Date of issue: 27.10.2008 / Page 1 of 2 Document : 6186817075\_en / Last update : 1 / 2704-08

# **Technical Data** Plastic bodied limit switch



Mechanical data	
Enclosure	Thermoplastic, glass fibre reinforced (UL 94-V0)
Cover	Thermoplastic, glass fibre reinforced (UL 94-V0)
Actuator	Roller (thermoplastic)
Ambient air temperature	-30 °C +80 °C
Contact type	2 NC (Zb)
Contacts	fine gold-plated (Our guideline values are
	valid for the gold- plated switch contacts.)
Mechanical life	1 x 10 <sup>6</sup> switching cycles
Switching frequency	≤ 100/min
Assembly	2 x M4
Connection	4 screw connections (M3)
Conductor cross-sections	Solid: 0,5 1,5 mm <sup>2</sup>
	Litz wire with ferrules: 0,5 1,5 mm <sup>2</sup>
Weight	≈ 0,07 kg
Installation position	operator definable
Protection type	IP65 acc. to EN 60529; DIN VDE 0470 T1

#### Actuation

The actuating device is preferably started from 2 sides.

By loosening the 4 screws the actuation assembly can be rotated in 90 degree increments such that 4 actuation directions are possible.

The actuation assembly is to be again fastened to the housing using the 4 screws.

Standards	VDE 0660 T100, DIN EN 60947-1, IEC 60947-1
	VDE 0660 T200, DIN EN 60947-5-1, IEC 60947-5-1
EU Conformity	CE
Approvals	cCSAus A300 (same polarity)

#### Notes

The degree of protection specified (IP code) applies only to a properly closed cover and the use of an equivalent cable gland with adequate cable.

This document will not become the contractual basis; the details included herein do not constitute any descriptions of expected conditions, so that warranties/claims for defects on account of possible variations of the actual qualities from the qualities described herein are explicitly excluded. All rights reserved. Specifications subject to change without notice!

Date of issue: 27.10.2008 / Page 2 of 2 Document : 6186817075\_en / Last update : 1 / 2704-08