## **Technical Data**

# Plastic bodied limit switch

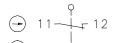


#### Series 188

Description I88-A2Z W RAST

Article number 6186803155

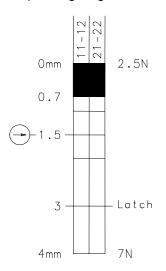
### Operating symbol

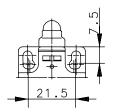


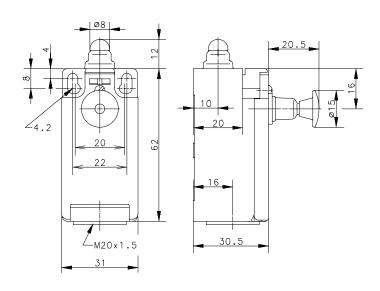
Fixed positioning for safety applications

Mounting screw according to DIN 912 M5

#### Operating diagram







Tolerance:

Operating point ± 0,25mm;

on Off Operating force ± 10%

Electrical data		
Rated insulation voltage	U <sub>i</sub>	250V AC
Conv. thermal current	I <sub>the</sub>	5A AC / 2,5A DC
Rated operational voltage	$U_e$	240V
Utilization category		AC-15, U <sub>e</sub> /I <sub>e</sub> 240V/1,5A
		DC-13, U <sub>e</sub> /I <sub>e</sub> 125V/0,55A 250V/0,27A
Positive opening NC contact	$\Theta$	acc. to IEC/EN 60947-5-1, Annex K
Short-circuit protective device		Fuse 6A gL/gG
Protection class		II. totally insulated

This document will not become the contractual basis; the details included herein do not constitute any descriptions of expected conditions, so that warranties/claims for defects on account of possible variations of the actual qualities from the qualities described herein are explicitly excluded. All rights reserved. Specifications subject to change without notice!

Date of issue: 25.09.2007 / Page 1 of 2

Document : 6186803155\_en.doc / Last update : 2 / 2654-07

## **Technical Data**

# Plastic bodied limit switch



Mechanical data	
Enclosure	Thermoplastic, glass fibre reinforced (UL 94-V0)
Cover	Thermoplastic, glass fibre reinforced (UL 94-V0)
Actuator	Plunger (thermoplastic)
Ambient air temperature	-30°C +80°C
Contact type	2 NC (Zb)
Mechanical life	1 x 10 <sup>6</sup> switching cycles
Switching frequency	≤ 60/min
Assembly	2 x M4
Connection	4 screw connections (M3)
Conductor cross-sections	Solid: 0.5 1.5mm <sup>2</sup>
	Litz wire with ferrules: 0.5 1.5mm <sup>2</sup>
Cable entrance	1 x M20x1,5
Weight	≈ 0,06kg
Installation position	Operator definable
Protection type	IP65 acc. to EN 60529; DIN VDE 0470 T1

#### **Actuation**

The push bolt actuator is mainly intended to be actuated along it's axis. Side actuation will considerably reduce switch life.

Standards	VDE 0660 T100, DIN EN 60947-1, IEC 60947-1
	VDE 0660 T200, DIN EN 60947-5-1, IEC 60947-5-1
EU Conformity	C€
Approvals	<sub>C</sub> CSA <sub>US</sub> B300 (same polarity), Q300

#### **Notes**

The specified protection classification (IP code) applies only when the cover is closed and the appropriate cable is used, in accordance with the clamping range of the above mentioned cable gland.

This document will not become the contractual basis; the details included herein do not constitute any descriptions of expected conditions, so that warranties/claims for defects on account of possible variations of the actual qualities from the qualities described herein are explicitly excluded. All rights reserved. Specifications subject to change without notice!

Date of issue: 25.09.2007 / Page 2 of 2 Document : 6186803155\_en.doc / Last update : 2 / 2654-07