Technical Data

Plastic bodied limit switch

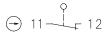


Series 188

Description I88-A1Z W

Article number 6186703296

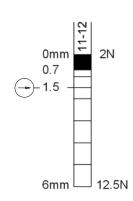
Operating symbol

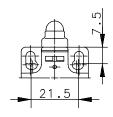


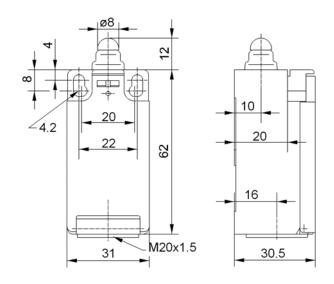
Fixed positioning for safety applications

Mounting screw according to DIN 912 M5

Operating diagram







Tolerance:
Operating point ± 0,25 mm;
Actuating force ± 10 %

Electrical data		
Rated insulation voltage	U _i	250V AC
Conv. thermal current	I _{the}	10A
Rated operational voltage	U_e	240V
Utilization category		AC-15, U _e /I _e 240V/3A
Direct opening action	\odot	acc. to IEC/EN 60947-5-1, Annex K
Short-circuit protective device		Fuse 10A gG
Protection class		II, totally insulated

This document will not become the contractual basis; the details included herein do not constitute any descriptions of expected conditions, so that warranties/claims for defects on account of possible variations of the actual qualities from the qualities described herein are explicitly excluded. All rights reserved. Specifications subject to change without notice!

Date of issue: 07.02.2012 / Page 1 of 2

Document: 6186703296_en.doc / Last update: 1 / 2109-12

Technical Data

Plastic bodied limit switch



Mechanical data	
Enclosure	Thermoplastic, glass fibre reinforced (UL 94-V0), red
Cover	Thermoplastic, glass fibre reinforced (UL 94-V0), black
Actuator	Plunger (thermoplastic)
Ambient air temperature	-30°C +80°C
Contact type	1 NC (Y)
Mechanical life	10 x 10 ⁶ switching cycles
Switching frequency	≤ 100/min
Assembly	2 x M4
Connection	2 screw connections (M3,5)
Conductor cross-sections	Solid: 0,5 1,5mm ²
	Litz wire with ferrules: 0,5 1,5mm ²
Cable entrance	1 x M20x1,5
Weight	≈ 0,06 kg
Installation position	Operator definable
Protection type	IP65 acc. to EN 60529; DIN VDE 0470 T1

ID for safety engineering

B10d 20 x 10⁶ switching cycles

Actuation

The push bolt actuator is mainly intended to be actuated along its axis. Side actuation will considerably reduce switch life.

Standards	VDE 0660 T100, DIN EN 60947-1, IEC 60947-1
	VDE 0660 T200, DIN EN 60947-5-1, IEC 60947-5-1
EU Conformity	acc. to Directive 2006 / 95 / EC
Approvals	_C CSA _{US} A300 (same polarity)

Notes

The degree of protection specified (IP code) applies only to a properly closed cover and the use of an equivalent cable gland with adequate cable.

This document will not become the contractual basis; the details included herein do not constitute any descriptions of expected conditions, so that warranties/claims for defects on account of possible variations of the actual qualities from the qualities described herein are explicitly excluded. All rights reserved. Specifications subject to change without notice!

Date of issue: 07.02.2012 / Page 2 of 2 Document : 6186703296_en.doc / Last update : 1 / 2109-12