# **Technical Data**



**Plastic Switch** 

### Series 188

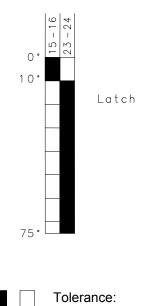
Description

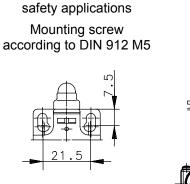
**I88-UV1 AD RAST** 

Article number 6186337707

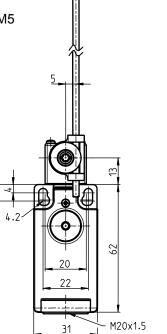
### Operating symbol

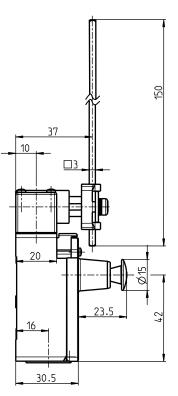
### Operating diagram





Fixed positioning for





		Operating point $\pm$ 3,5 °;
On	Off	Operating force ± 10 %

Electrical data		
Rated insulation voltage	Ui	250V AC
Conv. thermal current	I <sub>the</sub>	10A
Rated operational voltage	Ue	240V
Utilization category		AC-15, U <sub>e</sub> /I <sub>e</sub> 240V/3A
Short-circuit protective device		Fuse 10A gL/gG
Protection class		II, totally insulated

This document will not become the contractual basis; the details included herein do not constitute any descriptions of expected conditions, so that warranties/claims for defects on account of possible variations of the actual qualities from the qualities described herein are explicitly excluded. All rights reserved. Specifications subject to change without notice!

Date of issue: 07.10.2010 / Page 1 of 2 Document : 6186337707\_en.doc / Last update : 1 / 2680-10

## Technical Data Plastic Switch



### Mechanical data

Enclosure	Thermoplastic, glass fibre reinforced (UL 94-V0)
Cover	Thermoplastic, glass fibre reinforced (UL 94-V0)
Actuator	Lever arm housing, AD-rod (steel)
Ambient air temperature	-30 °C +80 °C
Contact type	1 NC, 1 NO (Zb)
Mechanical life	1 x 10 <sup>6</sup> switching cycles
Switching frequency	≤ 60/min
Assembly	2 x M4
Connection	4 screw connections (M3,5)
Conductor cross-sections	Solid: 0,5 1,5 mm <sup>2</sup>
	Litz wire with ferrules: 0,5 1,5 mm <sup>2</sup>
Cable entrance	1 x M20x1,5
Weight	≈ 0,1 kg
Installation position	Operator definable
Protection type	IP65 acc. to EN 60529; DIN VDE 0470 T1

### Actuation

The actuating device is preferably started from 1 side. By loosening the 4 screws the actuation assembly can be rotated in 90 degree increments such that 3 actuation directions are possible. The actuation assembly is to be again fastened to the housing using the 4 screws.

Standards	VDE 0660 T100, DIN EN 60947-1, IEC 60947-1
	VDE 0660 T200, DIN EN 60947-5-1, IEC 60947-5-1

**EU Conformity** 

CE

Approvals

<sub>C</sub>CSA<sub>US</sub> A300 (same polarity)

#### Notes

The degree of protection (IP code) specified above applies solely when the cover is closed properly and when an equivalent cable gland is used with an adequate cable.

This document will not become the contractual basis; the details included herein do not constitute any descriptions of expected conditions, so that warranties/claims for defects on account of possible variations of the actual qualities from the qualities described herein are explicitly excluded. All rights reserved. Specifications subject to change without notice!

Date of issue: 07.10.2010 / Page 2 of 2 Document : 6186337707\_en.doc / Last update : 1 / 2680-10