Technical Data Plastic bodied limit switch

Series 188

Description

188-SU1 AD

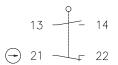
6Ncm

10Ncm

🗟 BERNSTEIN

Article number 6186187717

Operating symbol



Operating diagram

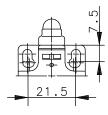
0

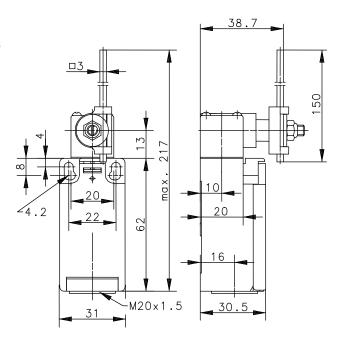
10 '

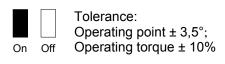
35 '

75°

Fixed positioning for safety applications Mounting screw according to DIN 912 M5







Ą

ļ

Electrical data		
Rated insulation voltage	Ui	250 V AC
Conv. thermal current	I _{the}	10 A
Rated operational voltage	Ue	240 V
Utilization category		AC-15, U _e /I _e 240 V / 3 A
Short-circuit protective device		Fuse 2 A gG
Protection class		II, totally insulated

This document will not become the contractual basis; the details included herein do not constitute any descriptions of expected conditions, so that warranties/claims for defects on account of possible variations of the actual qualities from the qualities described herein are explicitly excluded. All rights reserved. Specifications subject to change without notice!

Date of issue: 25.09.2012 / Page 1 of 2 Document : 6186187717_en / Last update : 1 / 2651-12

Technical Data Plastic bodied limit switch



Mechanical data	
Enclosure	Thermoplastic, glass fibre reinforced (UL 94-V0)
Cover	Thermoplastic, glass fibre reinforced (UL 94-V0)
Actuator	Turret head, AD-rod (St)
Ambient air temperature	-30 °C +80 °C
Contact type	1 NC, 1 NO (Zb)
Mechanical life	10 x 10 ⁶ switching cycles
Switching frequency	≤ 100/min
Assembly	2 x M4
Connection	4 screw connections (M3,5)
Conductor cross-sections	Solid: 0.5 1.5 mm ²
	Litz wire with ferrules: 0.5 1.5 mm ²
Cable entrance	1 x M20 x 1,5
Weight	≈ 0,1 kg
Installation position	Operator definable
Protection type	IP65 acc. to EN 60529; DIN VDE 0470 T1

Actuation

The actuating device is preferably started from 2 sides. By loosening the 4 screws the actuation assembly can be rotated in 90 degree increments such that 8 actuation directions are possible. The actuation assembly is to be again fastened to the housing using the 4 screws.

Standards	VDE 0660 T100, DIN EN 60947-1, IEC 60947-1
	VDE 0660 T200, DIN EN 60947-5-1, IEC 60947-5-1
EU Conformity	acc. to directive 2006/95/EG

Approvals

CCSA{US} A300 (same polarity)

Notes

The degree of protection (IP code) specified above applies solely when the cover is closed properly and when an equivalent cable gland is used with an adequate cable.

This document will not become the contractual basis; the details included herein do not constitute any descriptions of expected conditions, so that warranties/claims for defects on account of possible variations of the actual qualities from the qualities described herein are explicitly excluded. All rights reserved. Specifications subject to change without notice!

Date of issue: 25.09.2012 / Page 2 of 2 Document : 6186187717_en / Last update : 1 / 2651-12