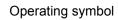
Technical Data Plastic bodied limit switch

Series 188

Description

I88-SU1Z W IP67

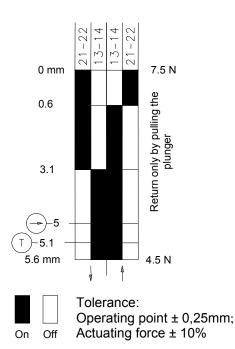


$$13 - 14$$

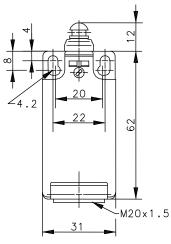
 $(-) 21 - 22$

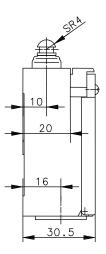
Fixed positioning for safety applications Mounting screw according to DIN 912 M5

Operating diagram



_		7.5
	21.5	-





Electrical data			
Rated insulation voltage	Ui	250 V AC	
Conv. thermal current	I _{the}	10 A	
Rated operational voltage	U _e	240 V	
Utilization category		AC-15, U _e /I _e 240 V / 3 A	
Positive opening NC contact	\ominus	IEC/EN 60947-5-1, Annex K	
Gap between NC-contacts	Ū	DIN EN 81	
Short-circuit protective device		Fuse 2 A gG	
Protection class		II, totally insulated	

This document will not become the contractual basis; the details included herein do not constitute any descriptions of expected conditions, so that warranties/claims for defects on account of possible variations of the actual qualities from the qualities described herein are explicitly excluded. All rights reserved. Specifications subject to change without notice!

Date of issue: 30.11.2012 / Page 1 of 2 Document : 6186153618_en / Last update : 2 / 2676-12



Article number

6186153618

Technical Data Plastic bodied limit switch



Mechanical data	
Enclosure	Thermoplastic, glass fibre reinforced (UL 94-V0)
Cover	Thermoplastic, glass fibre reinforced (UL 94-V0)
Actuator	Plunger (thermoplastic)
Ambient air temperature	-30 °C +80 °C
Contact type	1 NC, 1 NO (Zb)
Mechanical life	10 x 10 ⁶ switching cycles
Switching frequency	≤ 60/min
Assembly	2 x M4
Connection	4 screw connections (M3,5)
Conductor cross-sections	Solid: 0,5 1,5 mm²
	Litz wire with ferrules: 0,5 1,5 mm ²
Cable entrance	1 x M20 x 1,5
Weight	≈ 0,07 kg
Installation position	Operator definable
Protection type	IP67 acc. to EN 60529; DIN VDE 0470 T1
	NEMA 4x Indoor use only

Actuation

The push bolt actuator is mainly intended to be actuated along it's axis. Side actuation will considerably reduce switch life.

Standards

VDE 0660 T100, DIN EN 60947-1, IEC 60947-1 VDE 0660 T200, DIN EN 60947-5-1, IEC 60947-5-1

EU Conformity

acc. to directive 2006/95/EG

Approvals

cCSA{us} A300 (same polarity)

Notes

The degree of protection specified (IP code) applies only to a properly closed cover and the use of an equivalent cable gland with adequate cable.

This document will not become the contractual basis; the details included herein do not constitute any descriptions of expected conditions, so that warranties/claims for defects on account of possible variations of the actual qualities from the qualities described herein are explicitly excluded. All rights reserved. Specifications subject to change without notice!

Date of issue: 30.11.2012 / Page 2 of 2 Document : 6186153618_en / Last update : 2 / 2676-12