Technical Data

Plastic bodied limit switch

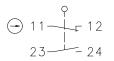


Series 188

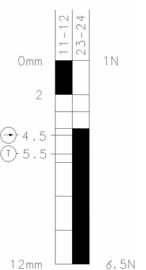
188-U1Z DGKW Description

6186127742 Article number

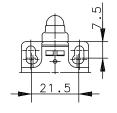
Operating symbol



Operating diagram

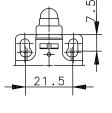


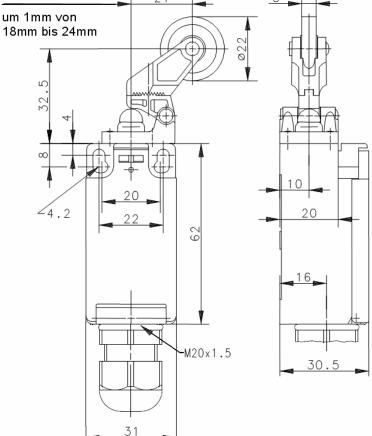
Fixed positioning for safety applications Mounting screw



according to DIN 912 N

Verstellmöglichkeit





Tolerance:

Operating point ± 0,25 mm;

Actuating force ± 10 % Off On

Electrical data		
Rated insulation voltage	Ui	250 V AC
Conv. thermal current	I _{the}	10 A
Rated operational voltage	U_e	240 V
Utilization category		AC-15, U _e /I _e 240 V / 3 A
Direct opening action	\odot	acc. to IEC/EN 60947-5-1, Annex K
Gap between NC-contacts	\bigcirc	DIN EN 81
Direct opening action		Fuse 10 A gG
Protection class		II, totally insulated

This document will not become the contractual basis; the details included herein do not constitute any descriptions of expected conditions, so that warranties/claims for defects on account of possible variations of the actual qualities from the qualities described herein are explicitly excluded. All rights reserved. Specifications subject to change without notice!

Date of issue: 07.03.2012 / Page 1 of 2

Document : 6186127742_en / Last update : 1 / 2147-12

Technical Data





Mechanical data	
Enclosure	Thermoplastic, glass fibre reinforced (UL 94-V0)
Cover	Thermoplastic, glass fibre reinforced (UL 94-V0)
Actuator	Lever with roller (thermoplastic)
Ambient air temperature	-30 °C +80 °C
Contact type	1 NC, 1 NO (Zb)
Mechanical life	1 x 10 ⁶ switching cycles
Switching frequency	≤ 60/min
Assembly	2 x M4
Connection	4 screw connections (M3,5)
Conductor cross-sections	Solid: 0,5 1,5 mm ²
	Litz wire with ferrules: 0,5 1,5 mm ²
Cable entrance	1 x cable gland M20 x 1,5
	(clamp-range 5 – 10 mm)
Weight	≈ 0,07 kg
Installation position	Operator definable
Protection type	IP65 acc. to EN 60529; DIN VDE 0470 T1

Actuation

The actuating device is preferably started from 1 side.

By loosening the 4 screws the actuation assembly can be rotated in 90 degree increments such that 4 actuation directions are possible.

The actuation assembly is to be again fastened to the housing using the 4 screws.

Standards	VDE 0660 T100, DIN EN 60947-1, IEC 60947-1
	VDE 0660 T200, DIN EN 60947-5-1, IEC 60947-5-1
EU Conformity	acc. to directive 2006/95/EG
Approvals	_C CSA _{US} A300 (same polarity)
	CCC

Notes

The specified protection classification (IP code) applies only when the cover is closed and the appropriate cable is used, in accordance with the clamping range of the above mentioned self-sealing grommet.

This document will not become the contractual basis; the details included herein do not constitute any descriptions of expected conditions, so that warranties/claims for defects on account of possible variations of the actual qualities from the qualities described herein are explicitly excluded. All rights reserved. Specifications subject to change without notice!

Date of issue: 07.03.2012 / Page 2 of 2 Document : 6186127742_en / Last update : 1 / 2147-12