Technical Data Plastic bodied limit switch

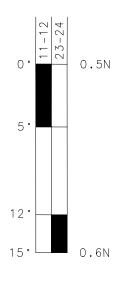
Series Bl

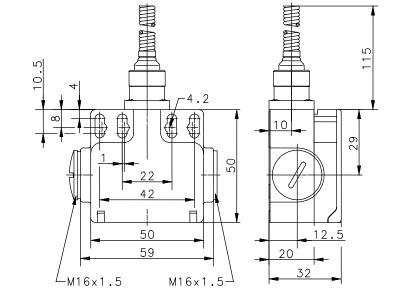
Description

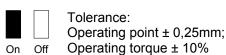
BI-U1 FF

Operating symbol

Operating diagram







Electrical data		
Rated insulation voltage	Ui	400 V AC
Conv. thermal current	I _{the}	10A
Rated operational voltage	Ue	240V
Utilization category		AC-15, U _e /I _e 240V/3A
Short-circuit protective device		Fuse 10A gL/gG
Protection class		II, totally insulated

This document will not become the contractual basis; the details included herein do not constitute any descriptions of expected conditions, so that warranties/claims for defects on account of possible variations of the actual qualities from the qualities described herein are explicitly excluded. All rights reserved. Specifications subject to change without notice!

Date of issue: 23.01.2007 / Page 1 of 2 Document : 6185140032_en / Last update : 1 / 2815-06



Article number 6185140032

Technical Data Plastic bodied limit switch



Mechanical data	
Enclosure	Thermoplastic, glass fibre reinforced
Cover	Thermoplastic, glass fibre reinforced
Actuator	Wobble stick
Ambient air temperature	-30°C +80°C
Contact type	1 NC, 1 NO (Zb)
Mechanical life	10 x 10 ⁶ switching cycles
Switching frequency	≤ 100/min
Assembly	2 x M4
Connection	4 screw connections (M3,5)
Conductor cross-sections	Solid: 0.5 1.5mm ²
	Litz wire with ferrules: 0.5 1.5mm ²
Cable entrance	2 x M16x1,5
Weight	≈ 0,103kg
Installation position	Operator definable
Protection type	IP65 acc. to EN 60529; DIN VDE 0470 T1

Actuation

The push bolt actuator is mainly intended to be actuated along its axis. Side actuation will considerably reduce switch life.

VDE 0660 T100, DIN EN 60947-1, IEC 60947-1
VDE 0660 T200, DIN EN 60947-5-1, IEC 60947-5-1
CE
_c CSA _{US} A300 (same polarity)

Notes

The degree of protection (IP code) specified applies solely to a property closed cover and the use of an equivalent cable gland with adequate cable.

This document will not become the contractual basis; the details included herein do not constitute any descriptions of expected conditions, so that warranties/claims for defects on account of possible variations of the actual qualities from the qualities described herein are explicitly excluded. All rights reserved. Specifications subject to change without notice!

Date of issue: 23.01.2007 / Page 2 of 2 Document : 6185140032_en / Last update : 1 / 2815-06