## **Technical Data**

### **Metal Switches**

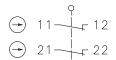


#### Series D

Description D-A3Z AHS GU

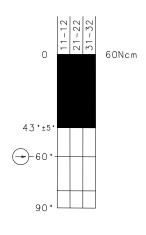
Article number 6142935752

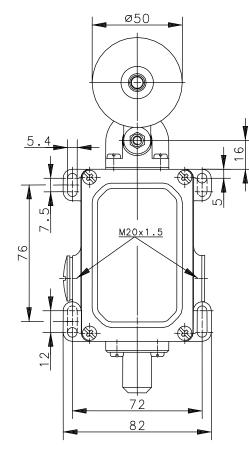
#### Operating symbol

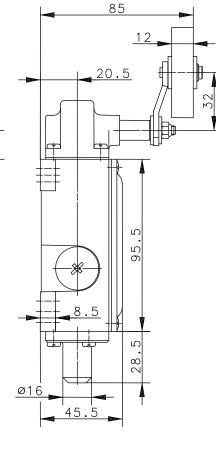


31 - 32

#### Operating diagram







Tolerances

Difference between switching points: ± 2°;

ON OFF Operating torque: ± 10%

Electrical data		
Rated insulation voltage	Ui	400 VAC
Conv. thermal current	$I_{the}$	10 A
Rated operational voltage	$U_e$	240 V
Utilization category		AC-15, U <sub>e</sub> /I <sub>e</sub> 240 V / 3 A
Direct opening action	$\Theta$	acc. to IEC/EN 60947-5-1, Annex K
Short-circuit protective device		Fuse 10 A gG
Protection class		Ī

This document will not become the contractual basis; the details included herein do not constitute any descriptions of expected conditions, so that warranties/claims for defects on account of possible variations of the actual qualities from the qualities described herein are explicitly excluded. All rights reserved. Specifications subject to change without notice!

Date of issue: 18.06.2012 / Page 1 of 2

Document: 6142935752\_en / Last update: 1 / 2012-10

# **Technical Data**Metal Switches



Mechanical data	
Enclosure	Die-cast aluminium
Cover	Sheet aluminium
Actuator	Turret head (Zn-die cast), lever (st),
	roller (rubber)
Ambient air temperature	-30 °C +80 °C
Contact type	3 NC (Zb)
Mechanical life	10 x 10 <sup>6</sup> operating cycles
Switching frequency	≤ 100 / min.
Assembly	4 x M5
Connection	6 screw terminals (M4)
Conductor cross-sections	Solid: 0,5 1,5 mm <sup>2</sup>
	Litz wire with ferrules: 0,5 1,5 mm <sup>2</sup>
Cable entrance	2 x M20 x 1,5
Weight	≈ 0,64 kg
Installation position	Operator definable
Protection type	IP65 acc. to IEC/EN 60529

#### ID for safety engineering

B10d - value 2 x 10<sup>6</sup> switching cycles

#### Actuation

The actuating device is preferably started from 2 sides.

By loosening the 4 screws the actuation assembly can be rotated in 90 degree increments such that 8 actuation directions are possible.

The actuation assembly is to be again fastened to the housing using the 4 screws.

Standards	VDE 0660 T100, DIN EN 60947-1, IEC 60947-1
	VDE 0660 T200, DIN EN 60947-5-1, IEC 60947-5-1

**EU Conformity** acc. to directive 2006/95/EG

#### **Notes**

The degree of protection specified (IP code) applies only to a properly closed cover and the use of an equivalent cable gland with adequate cable.

In difference to AC 15 this switch can be used as a limiting switch (fuse switch) for breaking current of up to 25 A AC.

This document will not become the contractual basis; the details included herein do not constitute any descriptions of expected conditions, so that warranties/claims for defects on account of possible variations of the actual qualities from the qualities described herein are explicitly excluded. All rights reserved. Specifications subject to change without notice!

Date of issue: 18.06.2012 / Page 2 of 2 Document: 6142935752\_en / Last update: 1 / 2012-10