# **Technical Data**

## **Metal Switches**



#### **Series GC**

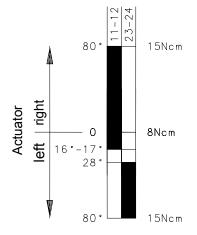
Description GC-U1 AD/1

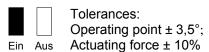
Article number 6121137693

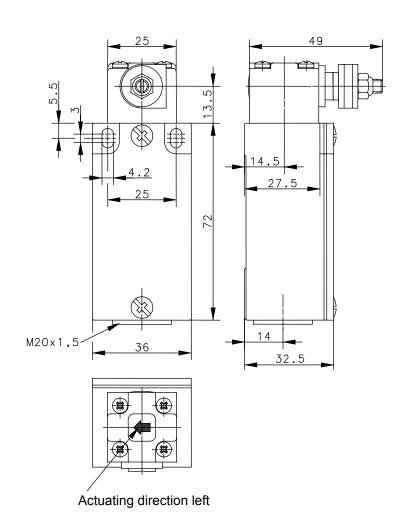
#### Operating symbol



### Operating diagram







Electrical data		
Rated insulation voltage	Ui	400 VAC
Conv. thermal current	I <sub>the</sub>	10A
Rated operational voltage	$U_e$	240V
Utilization category		AC-15, U <sub>e</sub> /I <sub>e</sub> 240V/3A
Short-circuit protective device		Fuse 2A gL/gG
Protection class		I

This document will not become the contractual basis; the details included herein do not constitute any descriptions of expected conditions, so that warranties/claims for defects on account of possible variations of the actual qualities from the qualities described herein are explicitly excluded. All rights reserved. Specifications subject to change without notice!

Date of issue: 13.09.2006 / Page 1 of 2 Document: 6121137693\_en / Last update: 1 / 2652-06

# **Technical Data**Metal Switches



Mechanical data	
Enclosure	Die-cast aluminium
Cover	Sheet aluminium
Actuator	Lever arm housing (Zn-DG)
Ambient air temperature	-30°C +80°C
Contact type	1 NC, 1 NO
Mechanical life	10 x 10 <sup>6</sup> operating cycles
Switching frequency	≤ 100 / min.
Assembly	2 x M4
Connection	4 screw terminals (M3.5)
Conductor cross-sections	Solid: 0.5 1.5mm <sup>2</sup>
	Litz wire with ferrules: 0.5 1.5mm <sup>2</sup>
Cable entrance	1 x M20x1.5
Weight	≈ 0,2 kg
Installation position	Operator definable
Protection type	IP65 acc. to IEC/EN 60529

#### **Actuation**

By loosening the 4 screws the actuation assembly can be rotated in 90 degree increments such that 4 actuation directions are possible. The actuation assembly is to be again fastened to the housing using the 4 screws.

Standards	VDE 0660 T100, DIN EN 60947-1, IEC 60947-1
	VDF 0660 T200 DIN EN 60947-5-1 JEC 60947-5-1

EU Conformity	C€
---------------	----

Approvals	<sub>C</sub> CSA <sub>US</sub> A300 (same polarity)

#### **Notes**

The specified protection classification (IP code) applies only when the cover is closed and the appropriate cable is used, in accordance with the clamping range of the above mentioned cable gland.

This document will not become the contractual basis; the details included herein do not constitute any descriptions of expected conditions, so that warranties/claims for defects on account of possible variations of the actual qualities from the qualities described herein are explicitly excluded. All rights reserved. Specifications subject to change without notice!

Date of issue: 13.09.2006 / Page 2 of 2 Document: 6121137693\_en / Last update: 1 / 2652-06