Technical Data Safety switch

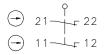


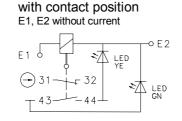
Series SLK - with separate actuator

Description SLK-FVTU24UC-25-ARLX

Article number 6118169006

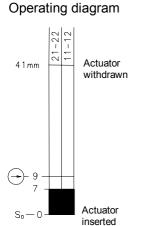
Position monitoring of guard locking





Termination electromagnet

E1, E2 with current



ON

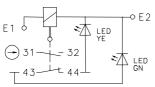
OFF

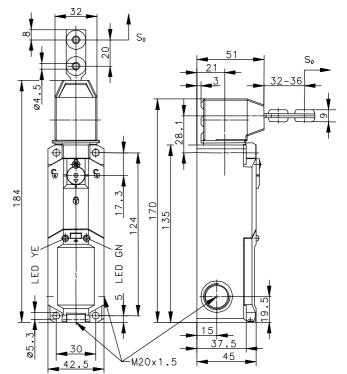
Tolerances

Switch operations permanent

Operating voltage

Actuating force: ± 15%





Electrical data		
Protection class		II, totally insulated
Contact elements		
Rated insulation voltage	Ui	250V
Conv. thermal current	I _{the}	2,5A
Utilization category		AC-15, U _e /I _e 230V/2,5A
Direct opening action	\ominus	according to IEC/EN 60947-5-1, Annex K
Short-circuit protective device		4A gL
Electro magnets		
Duty cycle		100% ED (at E1; E2)
Temperature class		B (130°C)
Inrush power consumption		56VA (0,2s)
Permanent power consumption		1,1VA

This document will not become the contractual basis; the details included herein do not constitute any descriptions of expected conditions, so that warranties/claims for defects on account of possible variations of the actual qualities from the qualities described herein are explicitly excluded. All rights reserved. Specifications subject to change without notice!

600/h

24V AC/DC

Date of issue: 22.09.2005 / Page 1 of 2 Document : 6118169006_en / Last update: 1 / 2236-05

Technical Data Safety switch



Mechanic	al data		
Enclosure			Thermoplastic GV (UL94-V0)
Cover			Thermoplastic GV (UL94-V0)
Actuating	head		Thermoplastic GV / Zn-GD
Actuator			Separate actuator with dust protector (St / PA)
	Minimum actuating radius	R _{min}	400mm
	Velocity for actuating	V _{max}	0,5 ^m / _s
	Extraction force		≥ 27N
Interlockin	ng principle		Spring force
Unlocking			a) magnetic force
			b) auxiliary release
Hold on fo	prce F _{zh}		≤ 1500N acc. to GS-ET-19
Ambient a	air temperature		-25°C +70°C
Contact type			3 NC 1 NO
Switching	principle		4 slow make and break contact elements
Mechanical life			1 x 10 ⁶ switching cycles
			(at max. 600 switch operations / h)
Assembly			4 x M5
Connectio	n		Cage tension spring
Conductor	r cross-sections		≤ 1,5mm² flexible
Cable entr	rance		3 x M20x1,5
Weight			≈ 0,30kg
Installation			Operator definable
Protection	i type		IP67 acc. to IEC/EN 60529

Actuation

4 different actuating directions achievable by rotating the actuating head. Changing between horizontal and vertical actuating direction by setting the actuating head in the requested direction.

Standards	VDE 0660 T100, DIN EN 60947-1, IEC 60947-1
	VDE 0660 T200, DIN EN 60947-5-1, IEC 60947-5-1
	GS-ET-19
EU Conformity	CE
Approvals	
	BG
	_C CSA _{US} B300 (same polarity)

Notes

The degree of protection (IP code) specified applies solely to a property closed cover and the use of an equivalent cable gland with adequate cable.

The switch may not be used as a mechanical stop.

When power is removed from the electromagnet (solenoid) the safety guard will be in locked position.

To operate the manual release loosen the screw and turn the hexagonal nut 90°.

This document will not become the contractual basis; the details included herein do not constitute any descriptions of expected conditions, so that warranties/claims for defects on account of possible variations of the actual qualities from the qualities described herein are explicitly excluded. All rights reserved. Specifications subject to change without notice!

Date of issue: 22.09.2005 / Page 2 of 2 Document : 6118169006_en / Last update: 1 / 2236-05