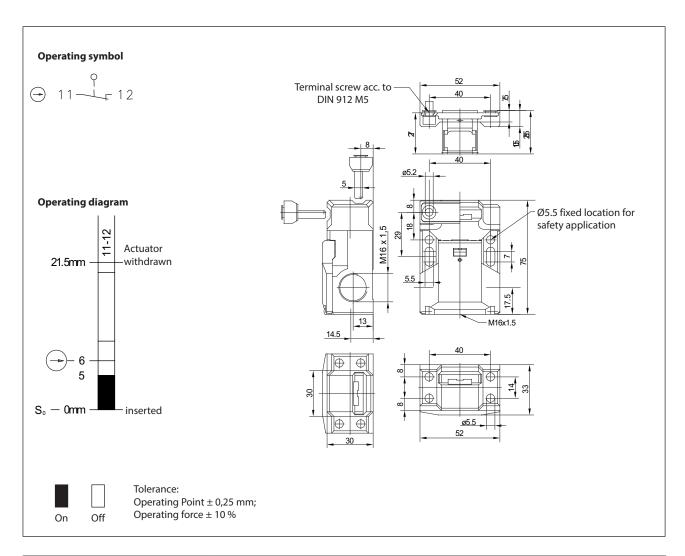


Safety switch

Series SKC- with separate actuator

Description **SKC-A1Z F50 M** Article number **6116169197**



Electrical Data		
Rated insulation voltage	U _i	250 V AC
Conv. thermal current	l _{the}	5 A
Utilization category		AC-15, Ue /le 240 V / 1,5 A
Direct opening action	\odot	according to IEC/EN 60947-5-1, Annex K
Short-circuit protective device		Fuse 6 A gG
Protection class		II, totally insulated



Mechanical dat	ta		
Enclosure		Thermoplastic, glass fibre reinforced (UL94-V0)	
Cover		Thermoplastic, glass fibre reinforced (UL94-V0)	
Actuator		Separate actuator (G-stainless steel)	
Extraction force		50 N	
Ambient air temperature		-30 °C +80 °C	
Contact type		1 NC (Y)	
Mechanical life		1 x 10 ⁵ switch operations	
Switching frequ	ency	≤ 30 / min.	
Assembly	Safety switch	2 x M5	
	Actuator	2 x M5	
Connection		2 screw connections (M3)	
Conductor cross-sections		Solid: 0,5 1,5 mm ²	
		Litz wire with ferrules: 0,5 1,5 mm ²	
Cable entrance		3 x M16 x 1,5	
Weight		≈ 0,13 kg	
Installation posi	tion	operator definable	
Protection type		IP65 acc. to IEC/EN 60529	

ID for safety engineering	
B10d	2 x 10⁵ switching cycles

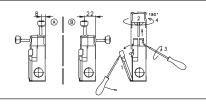
Actuation

Turning the cap (pos A/B) allows 4 different directions of drive.

Cover (1) has to be opened before turning the cap (2).

Insert the screwdriver into the gap between housing and cap and turn until the cap snaps off.

Remove the cap, turn it 180° (4), latch it into the housing and close the cover.



Standards	
	VDE 0660 T100, DIN EN 60947-1, IEC 60947-1
	VDE 0660 T200, DIN EN 60947-5-1, IEC 60947-5-1
	DIN EN ISO 13849-1

EU Conformity	
acc. to directive 2006/42/EC	

Approvals	
TÜV Rhei	inland, Type Approved
CCC	
cCSA _{US}	B300 (same polarity)

Notes

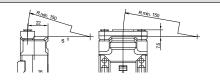
The degree of protection (IP code) specified applies solely to a property closed cover and the use of an equivalent cable gland with adequate cable.

The switch may not be used as a mechanical stop.

Radial actuation may reduce the mechanical life.

The min. radius refers to a pivot at the top of the cap (S0).

Tapped holes not in use must be closed with blind plugs.



BERNSTEIN AG . Hans-Bernstein-Straße 1 . 32457 Porta Westfalica . www.bernstein.eu