Technical Data

Plastic bodied limit switch



Series 188

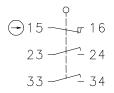
Description

188-UV16Z RIWK

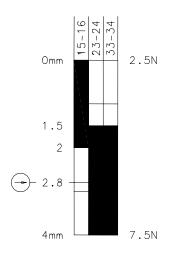
Article number

6086617118

Operating symbol

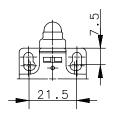


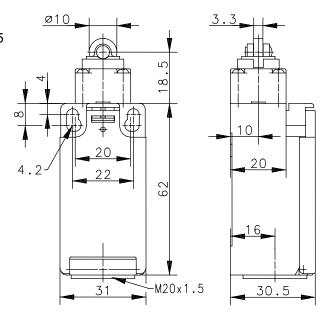
Operating diagram



Fixed positioning for safety applications

Mounting screw according to DIN 912 M5





Tolerance:

Operating point ± 0,25 mm;

Off Operating force ± 10%

Electrical data		
Rated insulation voltage	Ui	250 V AC
Conv. thermal current	I _{the}	5 A
Rated operational voltage	U_e	240 V
Utilization category		AC-15, U _e /I _e 240 V / 1,5 A
Direct opening action	\odot	acc. to IEC/EN 60947-5-1, Annex K
Short-circuit protective device		Fuse 6 A gL/gG
Protection class		II, totally insulated

This document will not become the contractual basis; the details included herein do not constitute any descriptions of expected conditions, so that warranties/claims for defects on account of possible variations of the actual qualities from the qualities described herein are explicitly excluded. All rights reserved. Specifications subject to change without notice!

Date of issue: 16.04.2009 / Page 1 of 2

Technical Data





Mechanical data	
Enclosure	Thermoplastic, glass fibre reinforced (UL 94-V0)
Cover	Thermoplastic, glass fibre reinforced (UL 94-V0)
Actuator	Roller (thermoplastic)
Ambient air temperature	-30 °C +80 °C
Contact type	1 NC, 2 NO (Zb)
Mechanical life	1 x 10 ⁶ switching cycles
Switching frequency	≤ 100 / min
Assembly	2 x M4
Connection	6 screw connections (M3)
Conductor cross-sections	Solid: 0,5 1,5 mm ²
	Litz wire with ferrules: 0,5 1,5 mm ²
Cable entrance	1 x M20x1,5
Weight	≈ 0,07 kg
Installation position	Operator definable
Protection type	IP65 acc. to EN 60529; DIN VDE 0470 T1

Actuation

The actuating device is preferably started from 2 sides.

By loosening the 4 screws the actuation assembly can be rotated in 90 degree increments such that 4 actuation directions are possible.

The actuation assembly is to be again fastened to the housing using the 4 screws.

Standards	VDE 0660 T100, DIN EN 60947-1, IEC 60947-1
	VDE 0660 T200, DIN EN 60947-5-1, IEC 60947-5-1
EU Conformity	(€
Approvals	cCSAus B300 (same polarity)
, .pp. 0 1410	occinio polanty)

Notes

The degree of protection (IP code) specified applies solely to a property closed cover and the use of an equivalent cable gland with adequate cable.

This document will not become the contractual basis; the details included herein do not constitute any descriptions of expected conditions, so that warranties/claims for defects on account of possible variations of the actual qualities from the qualities described herein are explicitly excluded. All rights reserved. Specifications subject to change without notice!

Date of issue: 16.04.2009 / Page 2 of 2 Document : 6086617118_en.doc / Last update : 1 / 2242-09