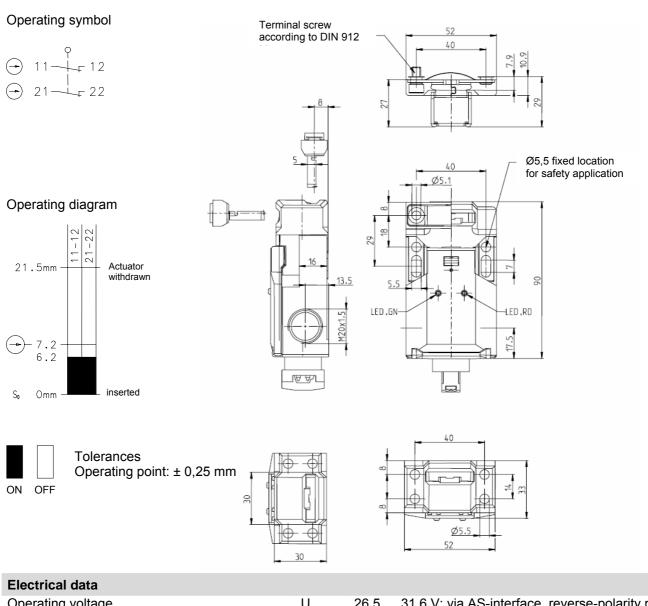
Technical Data

Safety switch



Series SK - ASI - with separate actuator

Description ASI SK M D Article number 6073205039



Electrical data		
Operating voltage	U	26,5 31,6 V; via AS-interface, reverse-polarity proof
Operating current	I	< 30 mA
AS-i Specifications		Profile S-0.B
		IO-Code: 0x0 ID-Code: 0xB
		ID-Code1: 0xF ID-Code2: 0xE
AS-i Inputs		Contact 1: Date bits D0/D1 = static 00
		or dynamic code transmission
		Contact 2: Date bits D2/D3 = static 00
		or dynamic code transmission
Parameter bits		no function
AS-i Address		preset address: 0

This document will not become the contractual basis; the details included herein do not constitute any descriptions of expected conditions, so that warranties/claims for defects on account of possible variations of the actual qualities from the qualities described herein are explicitly excluded. All rights reserved. Specifications subject to change without notice!

Date of issue: 07.07.2011 / Page 1 of 2

Document: 6073205039_en / Last update: 1 / 2366-11

Technical Data

Safety switch



Mechanical data	
Enclosure	Thermoplastic, glass fibre reinforced (UL94-V0)
Cover	Thermoplastic, glass fibre reinforced (UL94-V0)
Indication	LEDs for slave and bus state
Actuator	Separate actuator (St-stainless steel)
Extraction force	10N
Ambient air temperature	-25° C +70° C
Contact type	2 NC (slow-action, Zb)
Mechanical life	1 x 10 ⁶ switch operations
Switching frequency	≤ 30 / min.
Assembly Safety switch	2 x M5
Actuator	2 x M5
Connection	Contacted via piercing technology
Line Type	AS-Interface ® ribbon cable
	yellow
Weight	≈ 0,14 kg
Installation position	Operator definable
Protection type	IP65 acc. to IEC/EN 60529

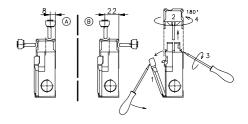
Actuation

Turning the cap (pos A/B) allows 4 different directions of drive.

Cover (1) has to be opened before turning the cap (2).

Insert the screwdriver into the gap between housing and cap and turn until the cap snaps off.

Remove the cap, turn it 180° (4), latch it into the housing and close the cover.



Standards	
	VDE 0660 T100, DIN EN 60947-1, IEC 60947-1
	VDE 0660 T200, DIN EN 60947-5-1, IEC 60947-5-1
	EN 50295, EN ISO 13849-1
EU Conformity	acc. to EMC Directive
•	
Safety Classification	

Safety Classification	
	according 13849-1 to PL e
	MTTFd = high
	PFD = $2.49 * 10^{-10}$

Notes

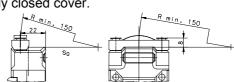
The degree of protection specified (IP code) applies only to a properly closed cover.

The switch may not be used as a mechanical stop.

Radial actuation may reduce the mechanical life.

The min. radius refers to a pivot at the top of the cap (S_0) .

Tapped holes not in use must be closed with blind plugs.



This document will not become the contractual basis; the details included herein do not constitute any descriptions of expected conditions, so that warranties/claims for defects on account of possible variations of the actual qualities from the qualities described herein are explicitly excluded. All rights reserved. Specifications subject to change without notice!

Date of issue: 07.07.2011 / Page 2 of 2

Document : 6073205039_en / Last update: 1 / 2366-11