
## **Technical Data** Metal Switches

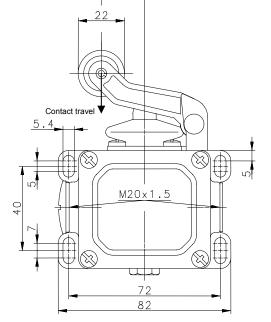
## Series D

Description **D-A1Z HW** 

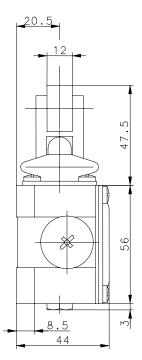
### Operating symbol

Operating diagram





20





Tolerances Operating point: ± 0,25 mm;

Actuating force: ± 10 %

Electrical data		
Rated insulation voltage	Ui	400 V AC
Conv. thermal current	I <sub>the</sub>	16 A
Rated operational voltage	Ue	240 V
Utilization category		AC-15, U <sub>e</sub> /I <sub>e</sub> 240 V / 10 A
Positive opening NC contact	$\Theta$	IEC/EN 60947-5-1, Annex K
Short-circuit protective device		Fuse 16 A gL/gG
Protection class		Ι

This document will not become the contractual basis; the details included herein do not constitute any descriptions of expected conditions, so that warranties/claims for defects on account of possible variations of the actual qualities from the qualities described herein are explicitly excluded. All rights reserved. Specifications subject to change without notice!

Date of issue: 20.07.2010 / Page 1 of 2 Document: 6041721682\_en.doc / Last update: 1 / 2509-10



Article number 6041721682

# Technical Data Metal Switches



### Mechanical data

Enclosure	Die-cast aluminium
Cover	Sheet aluminium
Actuator	Lever (Die-cast aluminium), roller (thermoplastic)
Ambient air temperature	-30 °C +80 °C
Contact type	1 NC (Zb)
Mechanical life	10 x 10 <sup>6</sup> operating cycles
Switching frequency	≤ 100 / min.
Assembly	4 x M5
Connection	2 screw terminals (M4)
Conductor cross-sections	Solid: 0,5 1,5 mm <sup>2</sup>
	Litz wire with ferrules: 0,5 1,5mm <sup>2</sup>
Cable entrance	2 x M20 x 1,5
Weight	≈ 0,32 kg
Installation position	Operator definable
Protection type	IP65 acc. to IEC/EN 60529

#### Actuation

The actuating device is preferably started from 1 sides. By loosening the 4 screws the actuation assembly can be rotated in 90 degree increments such that 4 actuation directions are possible. The actuation assembly is to be again fastened to the housing using the 4 screws.

 Standards
 VDE 0660 T100, DIN EN 60947-1, IEC 60947-1

 VDE 0660 T200, DIN EN 60947-5-1, IEC 60947-5-1

 EU Conformity
 C€

Approvals

<sub>c</sub>CSA<sub>US</sub> A300 (same polarity)

### Notes

The degree of protection specified (IP code) applies only to a properly closed cover and the use of an equivalent cable gland with adequate cable.

This document will not become the contractual basis; the details included herein do not constitute any descriptions of expected conditions, so that warranties/claims for defects on account of possible variations of the actual qualities from the qualities described herein are explicitly excluded. All rights reserved. Specifications subject to change without notice!

Date of issue: 20.07.2010 / Page 2 of 2 Document: 6041721682\_en.doc / Last update: 1 / 2509-10