Technical Data Safety switch



Article number

Terminal csre

50

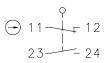
6016119041

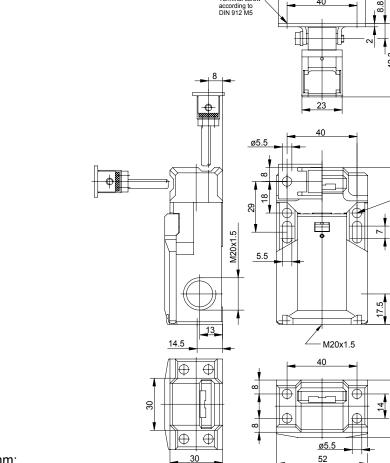
ø5,5 fixed location for safety application

Series SK – with separate actuator

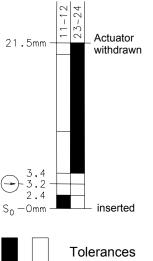
Description SK-U1Z MRH

Operating symbol





Operating diagram



ON

	reletancee		
	Operating point: ± 0,25mm;		
OFF	Actuating force: ± 10%		

Electrical data				
Rated insulation voltage	Ui	250 VAC		
Conv. thermal current	I _{the}	10A		
Utilization category		AC-15, U _e /I _e 240V/3A		
Direct opening action	\ominus	according to IEC/EN 60947-5-1, Annex K		
Short-circuit protective device		Fuse 10A gL/gG		
Protection class		II, totally insulated		

This document will not become the contractual basis; the details included herein do not constitute any descriptions of expected conditions, so that warranties/claims for defects on account of possible variations of the actual qualities from the qualities described herein are explicitly excluded. All rights reserved. Specifications subject to change without notice!

Date of issue: 30.11.2010 / Page 1 of 2 Document : 6016119041_en / Last update: 1 / 2782-10

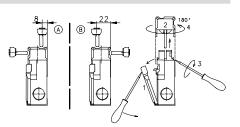
Technical Data Safety switch



Mechanical data	
Enclosure	Thermoplastic, glass fibre reinforced (UL94-V0)
Cover	Thermoplastic, glass fibre reinforced (UL94-V0)
Actuator	Separate actuator G-Stainless steel
Extraction force	10N
Ambient air temperature	-30°C +80°C
Contact type	1 NC, 1 NO (Zb)
Mechanical life	1 x 10 ⁶ switch operations
Switching frequency	≤ 30 / min.
Assembly Safety switch	2 x M5
Actuator	2 x M5
Connection	4 screw connections (M3,5)
Conductor cross-sections	Solid: 0,5 1,5mm²
	Litz wire with ferrules: 0,5 1,5mm ²
Cable entrance	3 x M20 x 1,5
Weight	≈ 0,15kg
Installation position	Operator definable
Protection type	IP65 acc. to IEC/EN 60529

Actuation

Turning the cap (pos A/B) allows 4 different directions of drive. Cover (1) has to be opened before turning the cap (2). Insert the screwdriver into the gap between housing and cap and turn until the cap snaps off. Remove the cap, turn it 180° (4), latch it into the housing and close the cover.



Standards

Approvals

VDE 0660 T100, DIN EN 60947-1, IEC 60947-1 VDE 0660 T200, DIN EN 60947-5-1, IEC 60947-5-1

EU Conformity

CE

TÜV Rheinland, Type Approved _CCSA_{US} A300 (same polarity)

Notes

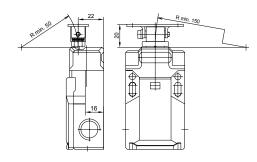
The degree of protection (IP code) specified applies solely to a property closed cover and the use of an equivalent cable gland with adequate cable.

The switch may not be used as a mechanical stop.

Radial actuation may reduce the mechanical life.

The min. radius refers to a pivot at the top of the cap (S_0).

Tapped holes not in use must be closed with blind plugs.



This document will not become the contractual basis; the details included herein do not constitute any descriptions of expected conditions, so that warranties/claims for defects on account of possible variations of the actual qualities from the qualities described herein are explicitly excluded. All rights reserved. Specifications subject to change without notice!

Date of issue: 30.11.2010 / Page 2 of 2 Document : 6016119041_en / Last update: 1 / 2782-10