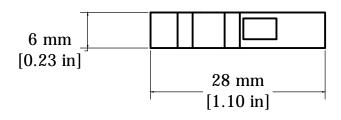
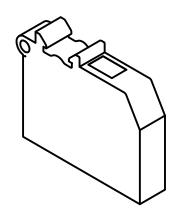
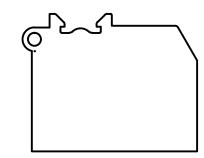
REVISIONS FOR DWG						CPD1				
REV	CH.NO.	DESCRIPTION					DATE		REVISED	BY
-	-	ORIGINAL DE	SIGN				06/22/	/16	ARON G	









UNLESS OTHERWISE SPECIFIED

• ALL DIMENSIONS ARE IN MILLIMETERS
• THIRD ANGLE PROJECTION

			4
 TOLERANCE 			Μ
XX	≘	1.00 mm	ΙĒ
XX.X	≘	0.50 mm	I R
XX.XX	≘	0.20 mm	1 '1
ALL	≘	XX mm	Ιċ

This Drawing is the property of



AND IS A CONFIDENTIAL DISCLOSURE LENT WITHOUT CONSIDERATION OTHER LENT WITHOUT CONSIDERATION OTHER
THAN THE BORROWER'S AGREEMENT
THAT IT SHALL NOT BE REPRODUCED,
COPIED, LENT, OR DISPOSED OF
DIRECTLY OR INDIRECTLY NOR USED
FOR ANY PURPOSE OTHER THAN THAT
FOR WHICH IT IS SPECIFICALLY
(908) 806-9400 • Fax (908) 806-9490
FURNISHED. Component Carrier Terminal Block Spring Terminal Block; CX Series

		•					
	DRAWING NO ·					REV.:	
06/22/16		0 1 000	4				••
	M-Cad-2dr-CPD1					_	-
06/22/16							
06/22/16	SCALE:	_	SHEET:	1	OF	:	1
	06/22/16 06/22/16 06/22/16	06/22/16 M—Cad	06/22/16 M-Cad-2dr-CPD	06/22/16 M-Cad-2dr-CPD1	06/22/16 M-Cad-2dr-CPD1	06/22/16 M—Cad—2dr—CPD1	06/22/16 M-Cad-2dr-CPD1 -